

PT Link Net Tbk

Public Expose January 15, 2018



Agenda

- 1. Product Highlights
- 2. 9M 2017 Operational Performance
- 3. 9M 2017 Financial Performance
- 4. Key Business Initiatives
- 5. Accolades



1. Product Highlights



9M 2017 Product Highlights



OTT (Over the Top) collaboration with HOOQ to bring Indonesian consumers the ultimate entertainment experience.





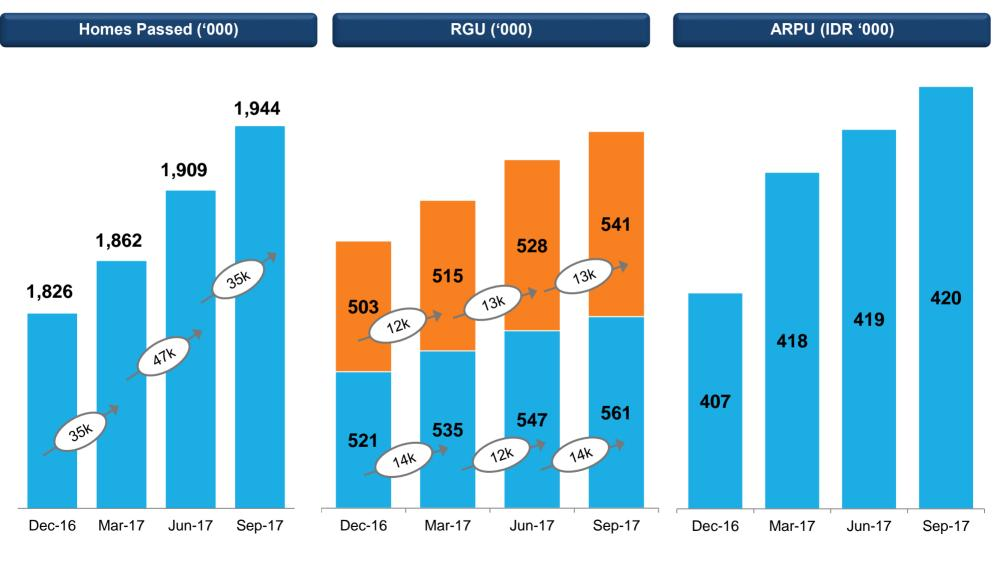
Launched #FirstHappiness campaign by giving free speed upgrades up to 250 Mbps for all customers.





2. 9M 2017 Operational Performance

On track in all business acpects – homes passed, RGU, and ARPU



Broadband

Cable TV

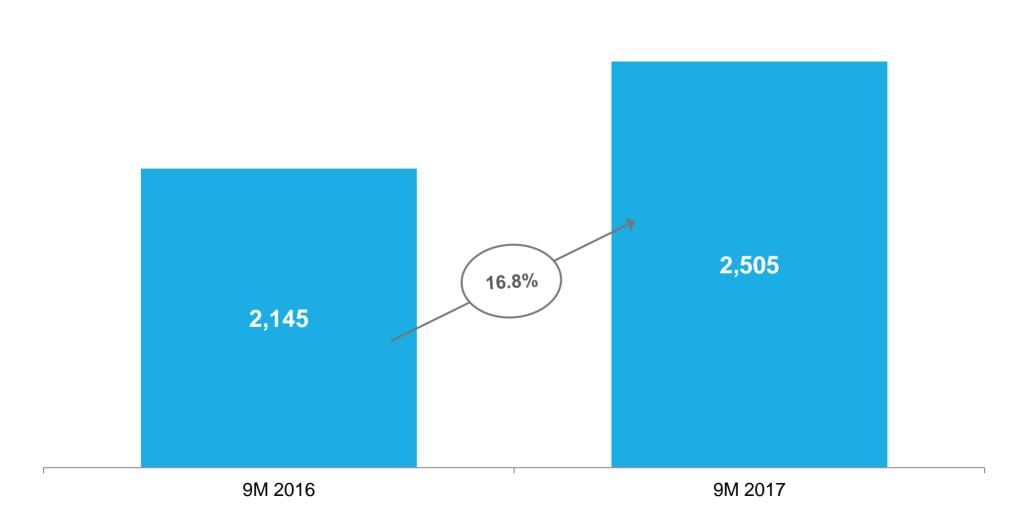
Blended ARPU



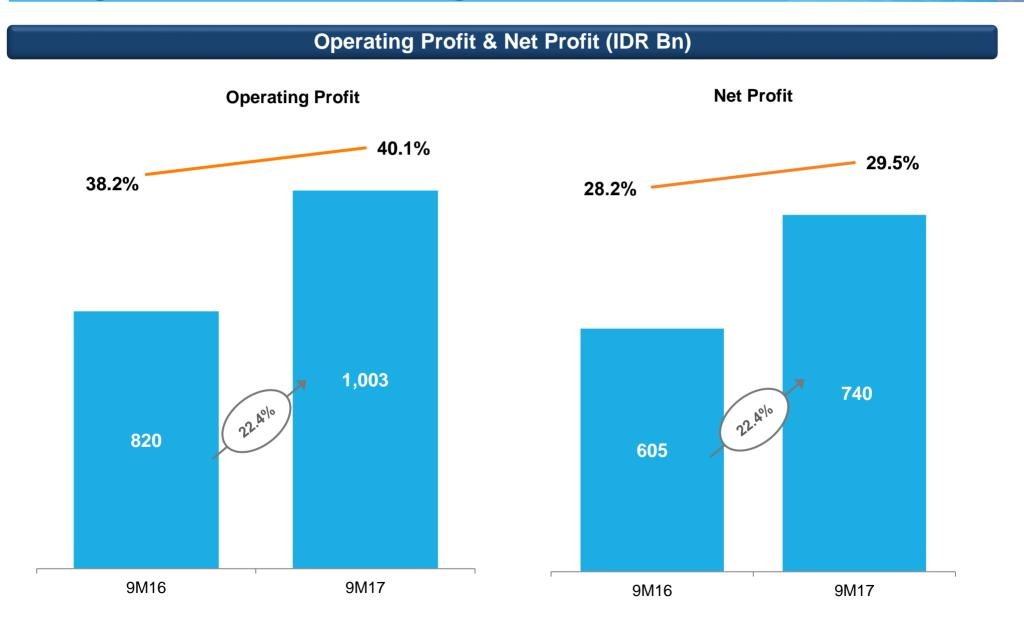
3. 9M 2017 Financial Performance

Rising revenue...

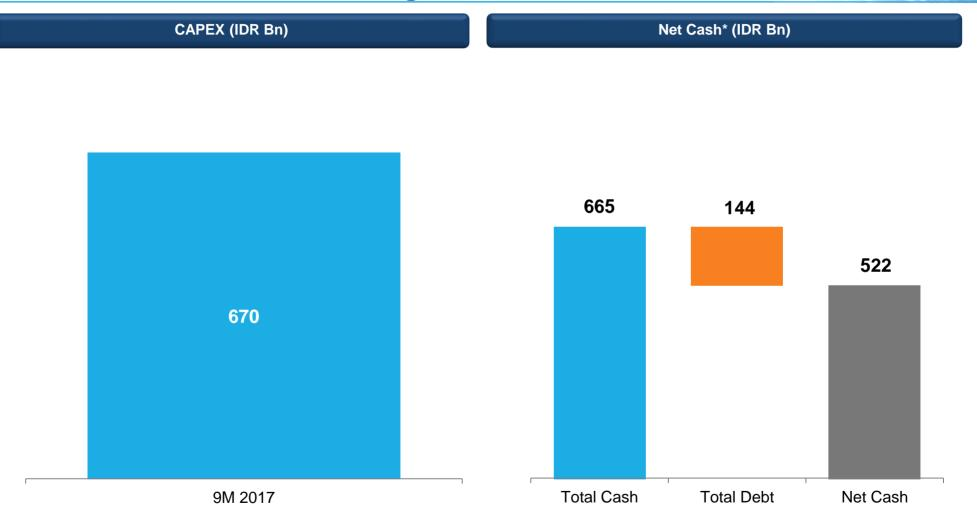
Revenue (IDR Bn)



Accompanied by Operating Profit and Net Profit growth through scale and cost savings



Growth acceleration and higher net cash

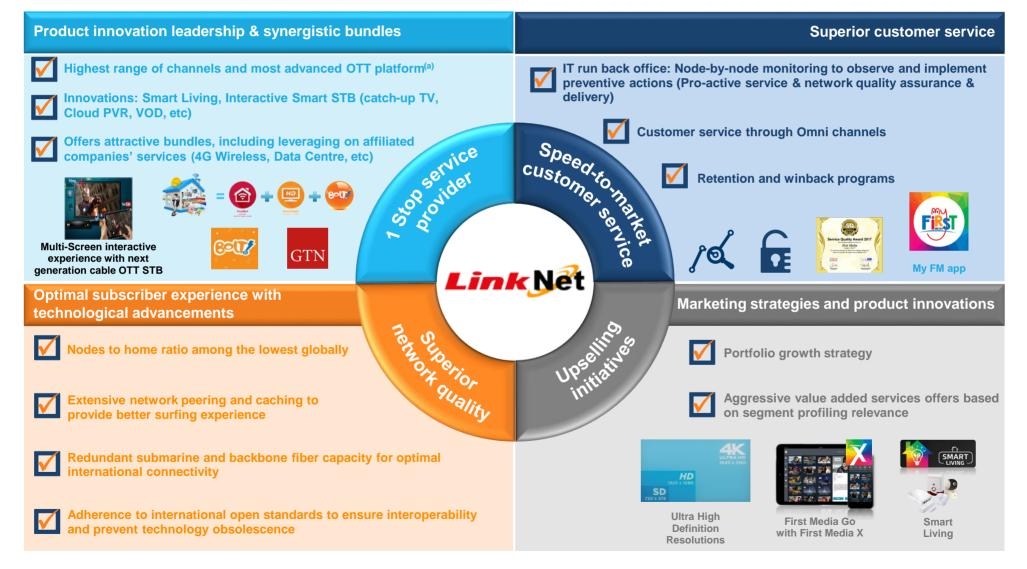


* Total cash and debt position as of September 2017. Total debt mainly comprises vendor financing.



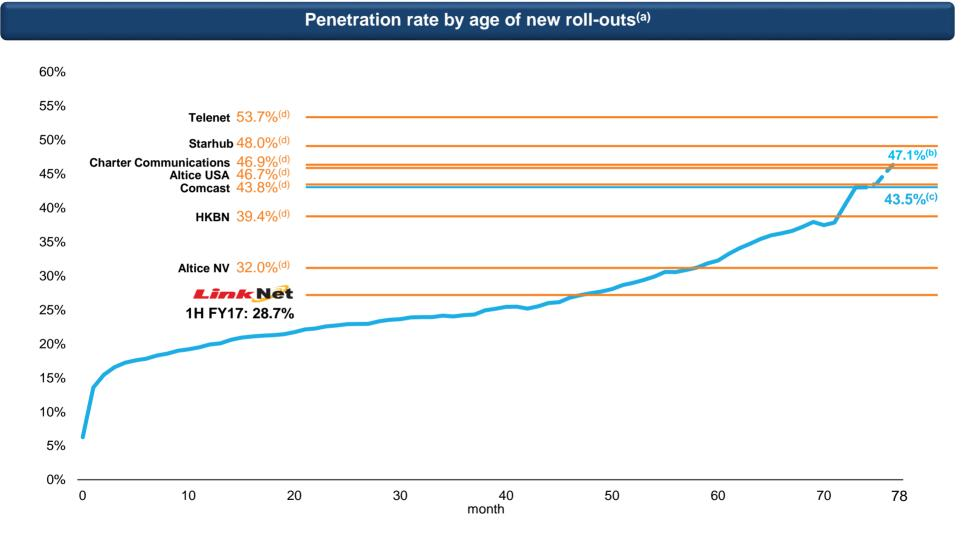
4. Key Business Initiatives

Cementing position as a leading HSBB provider of choice



Note: HSBB refer to high-speed broadband (broadband connections of 4 Mbps or faster)

Maximize capital utilization through intensification



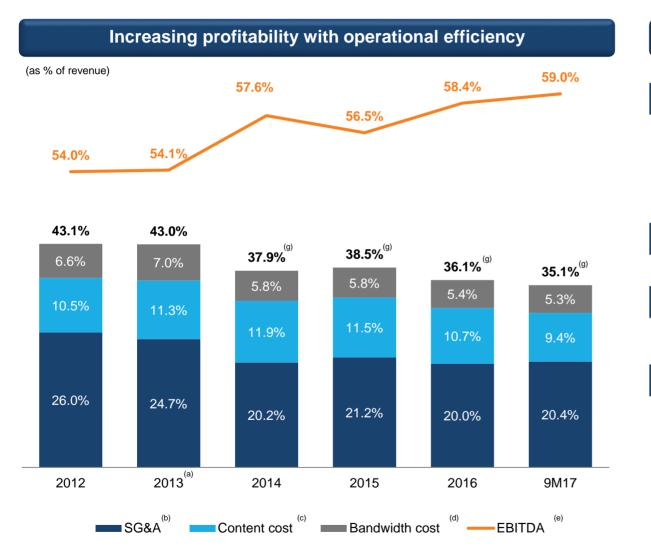
a) Penetration rates calculated based on the median monthly take up rates of each vintage rolled out up to June 2017

b) Link Net's highest penetration rate achieved by January 2011 vintage

c) Link Net's January 2011 median vintage penetration rates from January 2011 to June 2017

d) Source: 2017 Media Partners Asia

Focus on operational efficiencies



Key initiatives Reap economies of scale Broadband (Bulk discounts for network and CPE^(f)) Cable TV (Lower content cost per subscriber) **Purchase of intercity Java** backbone ring **Reduction in IP transit** bandwidth usage (via caching, peering, etc) Establish key relationships with international and local TV content providers to cement negotiating positions

a) Adjusted IDR26 bn for one-time fees related to corporate action and impairment charges related to the change in churn policy and discontinuation of selected promotional packages

b) Defined as total selling, general and administrative expenses, and other expenses (income) / total revenue

c) Defined as cost of revenue for cable television (programming distribution and technical services) / total revenue. Content cost denominated in USD was 21.4% and 10.0% for 2016 and 9M17.

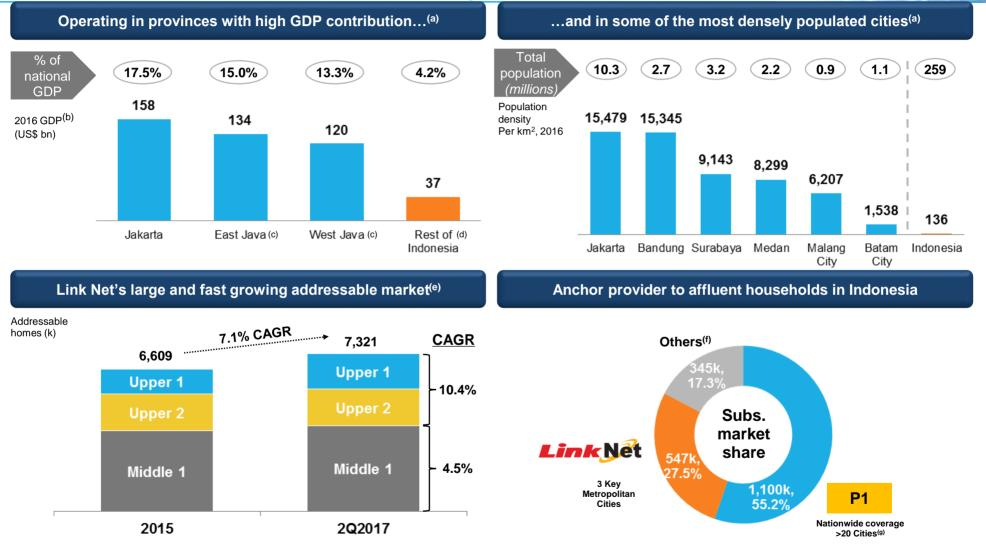
d) Defined as cost of revenue for broadband internet / total revenue. Bandwidth cost denominated in USD was 72.0% and 64.7% for 2016 and 9M17.

e) EBITDA is a non-GAAP financial measure of the Company's performance and should not be considered as an alternative to performance measures derived in accordance with IFAS. Other companies may calculate this non-GAAP measure differently which limits its usefulness as a comparative measure. See slide 39 for more information, including a reconciliation to profit for the period

f) Consumer premises equipment (converters, decoders, cable modem and set-top boxes)

g) Total SG&A, Content cost and Bandwidth cost denominated in USD was 8.1%, 6.8%, 3.1%, and 2.6% for 2014, 2015, 2016, and 9M17

Link Net – Leading HSBB provider of scale and operating in some of the most attractive metropolitan areas of Indonesia...



Source: 2017 Media Partners Asia unless otherwise stated

- a) Source: Badan Pusat Statistik ("BPS")
- b) GDP assumes USD/IDR exchange rate of 13,322
- c) Key cities in East Java include Gresik, Bangkalan, Mojokerto, Surabaya, Sidoarjo, Lamongan and in West Java includes Bandung
- d) Rest of Indonesia figure is the average of the remaining top 9 provinces as per BPS excluding Jakarta, East Java and West Java
- e) According to, and based on addressable market of Upper 1, Upper 2 and Middle 1 SEC households as defined by Nielsen (2Q17 definition of SEC classification) For Greater Jakarta, Greater Bandung, Greater Surabaya (Includes Malang) and Medan. Nielsen reports based on number of people aged 10 and above. Addressable homes or households is derived by assuming each home or household has 4 people each
- f) Consists of 4 other key HSBB players in Indonesia which combined have fewer HSBB subscribers compared to Link Net

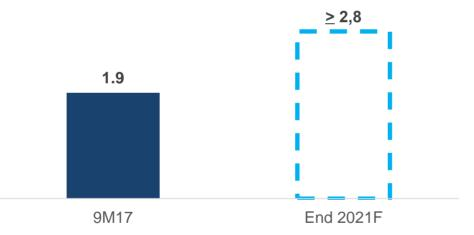
g) Refers to P1's nationwide coverage which covers more than 10 cities on Java island, plus key cities in Sumatra (Medan, Banda Aceh, Bandar Lampung, Bekasi, Palembang, Bengkulu), Kalimantan (Pontianak, Banjarmasin, Balikpapan, Samarinda), Sulawesi (Makassar) and Nusa Tenggara



Operasional & Financial Initiatives

Acquire a **Java intercity fiber backbone*** that will give instant access to 43 new cities in Indonesia.

Accelerate network expansion to 2.8 million homes passed by the end of 2021.



Management has proposed an increase in the company's dividend pay out ratio with a DPR target of 50% of Net Profit



5. Accolades



Industry accolades achieved



Best of the Best Companies 2017

2nd place From Forbes Indonesia



Service Quality Award 2017

Diamond (First Rank) Pay TV Category by Service Excellence Magazine and Carre-CCSL



Indonesia WOW Brand 2017

> Silver Champion, Pay TV Category

From Markplus Inc



Indonesia Most Innovative Business Award 2017

Advertising, Printing, and Media Category

From Warta Ekonomi



