

PT Link Net Tbk

Company Presentation July 2018





Disclaimer

These materials are being made available to you for informational purposes only. It is not intended for potential investors and does not constitute or form part of, and should not be construed as an offer or the solicitation of an offer to subscribe for or purchase securities of PT Link Net Tbk. (the "Company"), and nothing contained therein shall form the basis of or be relied on in connection with any contract or commitment whatsoever. All information herein reflects prevailing conditions as of the date of this presentation or as of the date specified in this presentation, all of which is subject to change.

This presentation contains "forward-looking statements", which are based on current expectations and projections about future events, and include statements concerning the Company's future growth, operating and financial results and dividend policy and all statements other than statements of historical facts, including, without limitation, any statements preceded by, followed by or that include the words "targets", "believes", "expects", "aims", "intends", "will", "may", "anticipates", "would", "plans", "could", "predicts", "projects", "estimates", "foresees" and similar words and expressions or the negative thereof, as well as predictions, projections and forecasts of the economy or economic trends of the markets, which are not necessarily indicative of the future or likely performance of the Company, and projections and forecasts of their performance, which are not guaranteed. Forward-looking statements are neither historical facts nor assurances of future performance. Instead, forward-looking statements are based only on current beliefs, assumptions, and expectations of management regarding the Company's future growth, network roll out and other expansion plans, operating and financial results (including its cash flow generation capacity) and dividend payout target. Because forward-looking statements relate to the future, they are inherently subject to significant known and unknown business, economic and competitive uncertainties, risks and contingencies, many of which are beyond the Company's control and difficult to predict, which could cause actual results to differ materially from those suggested by the forward-looking statements. These include competitive pressures in the Indonesia markets for broadband, cable TV and data communications services; changes in broadband technologies; disruptions or outages affecting the Company's network or other information technology infrastructure and systems; the Company's ability to successfully expand its network; physical or electronic security breaches, piracy, hac

No representation, warranty or undertaking, express or implied, is made as to, and no reliance should be placed on, the fairness, accuracy, completeness or correctness of these materials or the opinions contained therein. These materials have not been independently verified and will not be updated. These materials, including but not limited to forward-looking statements speak only as at the date of this presentation and is not intended to give any assurances as to future results. The Company expressly disclaims any obligation or undertaking to supplement, amend, update or revise any materials, including any financial data or forward-looking statements, as a result of new information or to reflect future events or circumstances, except as required under applicable laws. Given the abovementioned risks, uncertainties and assumptions, you should not place undue reliance on these forecast and projections. Past performance is not necessarily indicative of future performance.

This presentation contains or refers to certain non-GAAP financial measures, including EBITDA, EBITDA margin, EBITDA less cash capital expenditures and return on invested capital, that are not presented in accordance with Indonesian Financial Accounting Standards. The measures have been used by management as a supplemental measure of the Company's performance and liquidity. These measures may not be equivalent to similarly named measures used by other companies, and should not be considered as an alternative to performance or liquidity measures derived in accordance with Indonesian Financial Accounting Standards.

This presentation also contains certain statistical data and analyses (the "Statistical Information") which have been prepared in reliance upon information furnished by the Company and/or third party sources for which the Company has either obtained or is in the process of obtaining the necessary consents for use. The Company has not independently verified the accuracy of any Statistical Information herein that has been attributed to third party sources. Numerous assumptions were used in preparing the Statistical Information, which assumptions may or may not appear herein. As such, no assurance can be given as to the Statistical Information and/or the assumptions upon which they are based reflect present market conditions or future market performance. You should not unduly rely on such information. Statistical Information provided by PT The Nielsen Company Indonesia ("Nielsen") is about demographic trends and not product performance and is aimed at Nielsen clients in the media space. Such information/data reflects estimates of market conditions based on samples, and is prepared primarily as a marketing research tool for media companies, advertising agencies and advertisers. Nielsen's Consumer Confidence information/data measures consumer sentiment and confidence in the future of the economy, expenditure and saving patterns and major concerns. Such information/data reflects the optimism of consumers of the overall economic condition which includes future job prospects, and the indication of how consumers will spend and save their money in the next 12 months. This information/data is for general information and research purposes only and should not be viewed as a basis for investments. Any references to Nielsen should not be considered as Nielsen's opinion or endorsement as to the value of any security or the advisability of investing in the Company.

You should not construe any statements and/or information made in this presentation as tax or legal advice. No information set out in this presentation will form the basis of any contract. These materials have been prepared by the Company, and no other party accepts any responsibility whatsoever, or makes any representation or warranty, express or implied, for the contents of these materials, including its accuracy, completeness or verification or for any other statement made or purported to be made in connection with the Company and nothing in these materials or at this presentation shall be relied upon as a promise or representation in this respect, whether as to the past or the future.

This presentation is not an offer of securities for sale in the Republic of Indonesia and does not constitute a public offering in Indonesia under the Indonesian Law No. 8 of 1995 on Capital Markets and its implementing regulations.



Table of contents

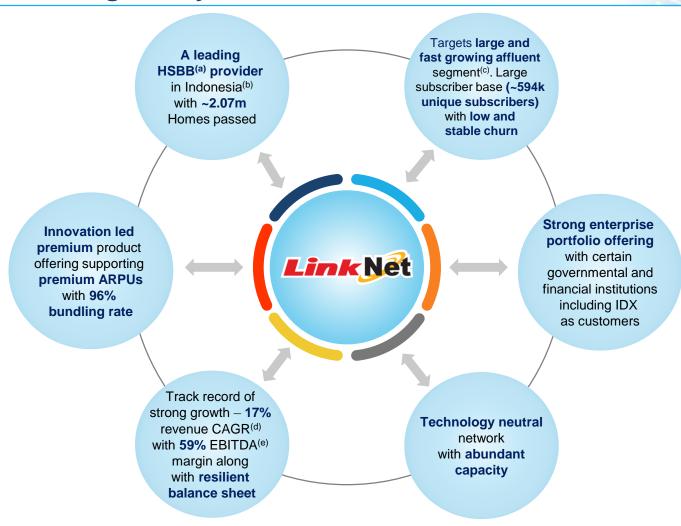
- 1. Company overview
- 2. Key investment highlights
- 3. Key strategies
- 4. Financial overview
- 5. Appendix







Link Net – The gateway to Indonesian consumer homes

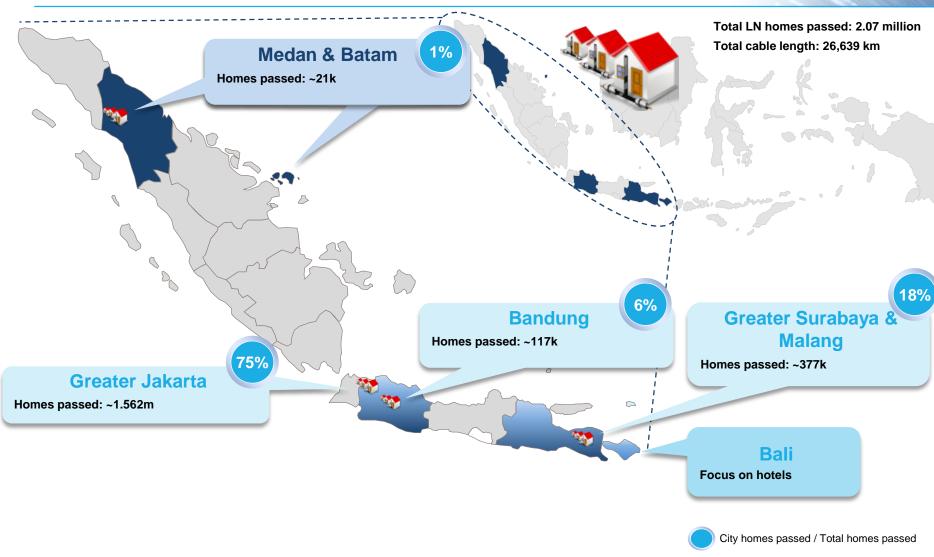


Note: Company data as of 30 June 2018 unless otherwise stated

- a) HSBB refers to High Speed Broadband which is a fixed network capable of providing internet speeds of at least 4Mbps
- b) Source: 2017 Media Partners Asia. Link Net is a leading HSBB provider in Indonesia in terms of subscriber market share as of 30 June 2017 according to Media Partners Asia
- c) 7.3m addressable homes According to, and based on addressable market of Upper 1, Upper 2 and Middle 1 SEC households, as defined by, Nielsen (2Q17 definition of SEC classification) For Greater Jakarta, Greater Bandung, Greater Surabaya (Includes Malang) and Medan. Nielsen reports based on number of people aged 10 and above. Addressable homes or households is derived by assuming each home or household has 4 people each
- d) Revenue CAGR over FY2014 to FY2017
- e) EBITDA is a non-GAAP financial measure of the Company's performance and should not be considered as an alternative to performance measures derived in accordance with IFAS. Other companies may calculate this non-GAAP measure differently which limits its usefulness as a comparative measure. EBITDA margin is defined as EBITDA divided by revenue



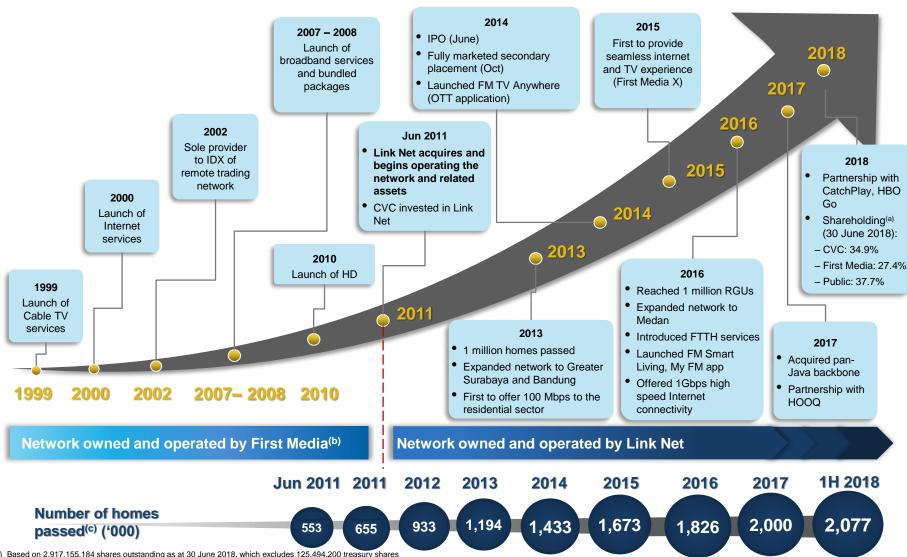
HSBB provider of SCALE, operating in the some of the most attractive metropolitan areas of Indonesia



Note: Company data as of 30 June 2018 unless otherwise stated



Key corporate milestones



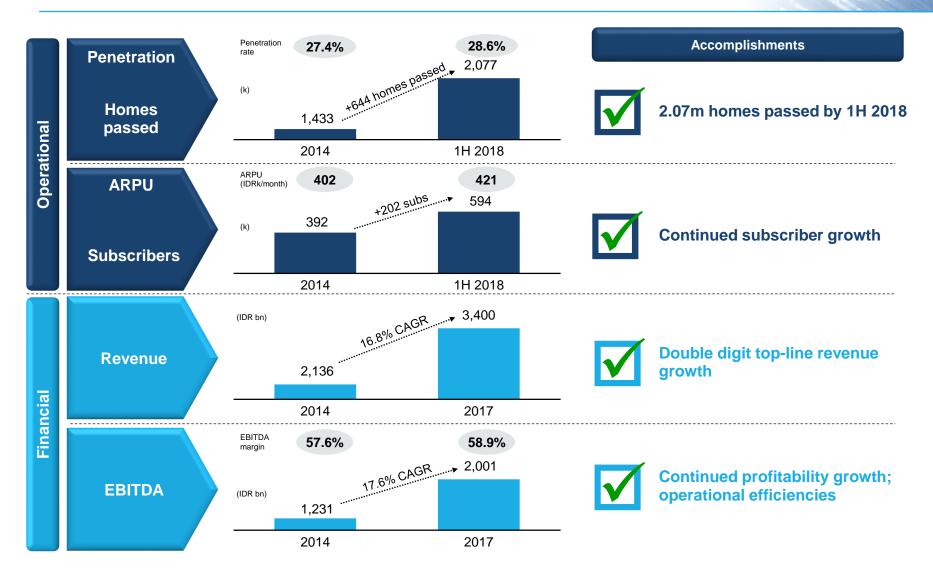
a) Based on 2,917,155,184 shares outstanding as at 30 June 2018, which excludes 125,494,200 treasury shares

b) The Company acquired certain assets, liabilities and rights of use relating to the Network from PT First Media Tbk ("First Media") in June 2011 and commenced its current broadband and cable TV business thereafter. As of 31 May 2018, First Media held 27.4% of the outstanding shares of Link Net

c) Number of homes passed are as at the end date for each period



Link Net has delivered since its 2014 re-IPO









Key investment highlights

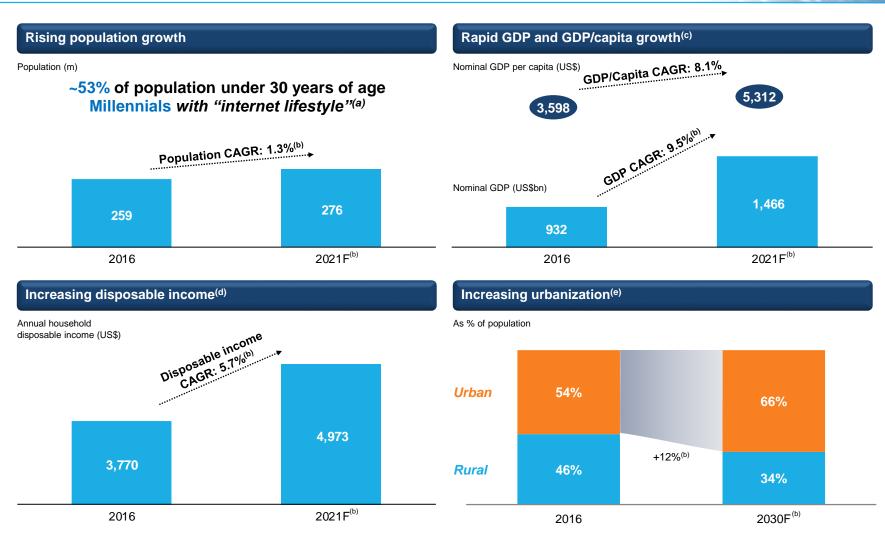
Highly attractive long term fundamentals for Indonesia's fixed broadband and pay TV markets^(a)

- HSBB provider of significant scale and operating in some of the most attractive metropolitan areas of Indonesia with high barriers to entry^(b)
 - Technologically resilient HSBB network
- **Link** Net
- Compelling product offerings with superior service quality
- 5 Strong track record of profitable growth
- Strong balance sheet and significant cash flow generation have provided high ROIC and positions Link Net for further expansion
- 7 Experienced management team with a strong track record





Indonesia's highly attractive long term fundamentals



Source: 2017 Media Partners Asia unless otherwise stated

e) Source: World Bank and IMF

a) As of December 2015

b) Indicates a forecast, which is inherently subject to various risks and uncertainties. Actual results and future events could differ materially

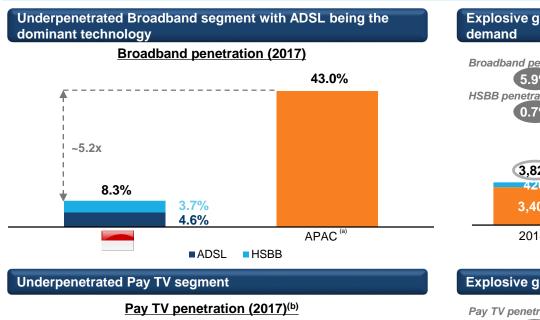
c) Source: IMF Data (GDP refers to nominal GDP)

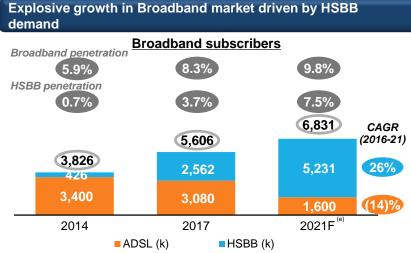
d) Source: OECD Data

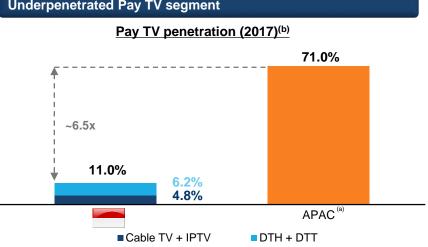


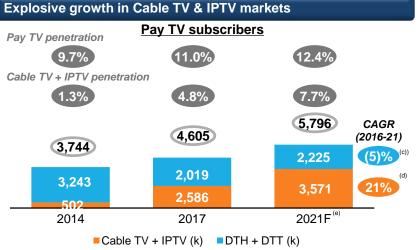


Highly attractive long term fundamentals for Indonesia's fixed broadband markets and pay TV markets









Source: 2017 Media Partners Asia unless otherwise stated

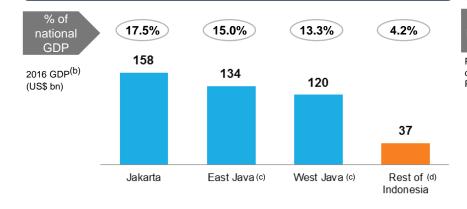
- a) Refers to average APAC Broadband and Pay TV penetration rates respectively
- b) Pay TV penetration is as a % of TV households
- c) Refers to DTH and DTT CAGR
- d) Refers to Cable TV and IPTV CAGR
- e) Indicates a forecast, which is inherently subject to various risks and uncertainties. Actual results and future events could differ materially





Link Net – Leading HSBB provider of scale and operating in some of the most attractive metropolitan areas of Indonesia...

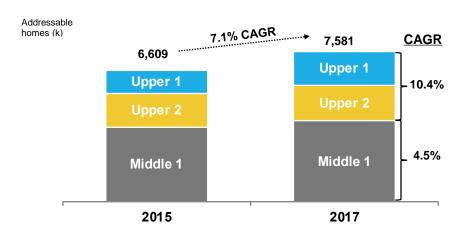




...and in some of the most densely populated cities(a)



Link Net's large and fast growing addressable market^(e)



Source: 2017 Media Partners Asia unless otherwise stated

- a) Source: Badan Pusat Statistik ("BPS")
- b) GDP assumes USD/IDR exchange rate of 13,322
- c) Key cities in East Java include Gresik, Bangkalan, Mojokerto, Surabaya, Sidoarjo, Lamongan and in West Java includes Bandung
- Rest of Indonesia figure is the average of the remaining top 9 provinces as per BPS excluding Jakarta, East Java and West Java
- e) According to, and based on addressable market of Upper 1, Upper 2 and Middle 1 SEC households as defined by Nielsen (2Q17 definition of SEC classification) – For Greater Jakarta, Greater Bandung, Greater Surabaya (Includes Malang) and Medan. Nielsen reports based on number of people aged 10 and above. Addressable homes or households is derived by assuming each home or household has 4 people each





...with high barriers to entry

High barriers to entry from...



Access to Existing Subscribers: Existing subscribers reluctant to provide access for new cable laying, which would result in disruptions and a high degree of inconvenience



Financial Capability: Able to invest in significant capital expenditure to improve existing network and support future expansion plans



Strong Brand and Customer Base: Established position and significant market share results in attractive economies of scale in the long run

Link Net business profiles

Geographic focus

Product focus

Demographic focus



Urban areas

with high population density and GDP concentration (2.03m homes passed)

Superior fixed broadband and pay TV offerings

Affluent households

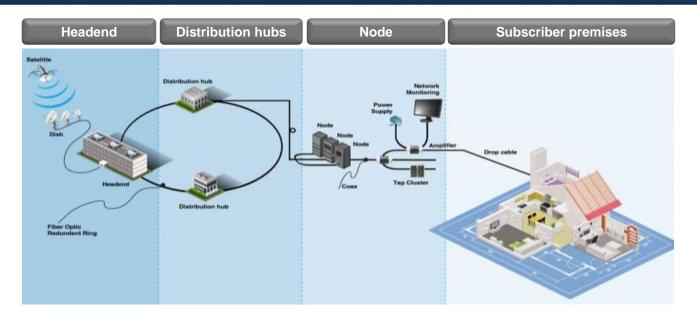
Upper 1, Upper 2 & Middle 1(a)





Technologically resilient HSBB network

Future proof network with abundant bandwidth capacity and high level of network redundancy





26,639 km of cable across Indonesia(a)



Has access to a total of **780 Gbps of International** bandwidth capacity



Substantially self-owned last mile roll-out(b)



Technologically agnostic approach to future rollout:

- HFC network in the existing brownfield areas and FTTH
 network to be rolled out in new areas rolled out within
 parts of existing coverage areas for enhancement
- FTTH network to be rolled-out in greenfield areas with market skewed to the fiber-centric infrastructure



Offering a high quality network using HFC and FTTH capable of speeds up to 10 Gbps

a) As of 30 June 2018





Technologically resilient HSBB network (cont'd)(a)

Link Net has already completed most of its end-to-end network infrastructure, assuring network quality and reducing future investment requirement

International Gateway

Inter-city Connection

Intra-city Connection

Last Mile Roll-out

Vertically Integrated End-to-end Network Infrastructure

2 proprietary international fibre lines / submarine cables providing bandwidth to Singapore Pan-Java backbone^(a)

26.639 km of cable network(b)

100% proprietary intracity connection in all of the operating cities Substantially self-owned last mile roll-out^(c)









Selective Usage of Third Party Network for Quality

a) Link Net acquired a 15-year right to use the pan-Java backbone 2017

b) Total cable length includes HFC and FTTH

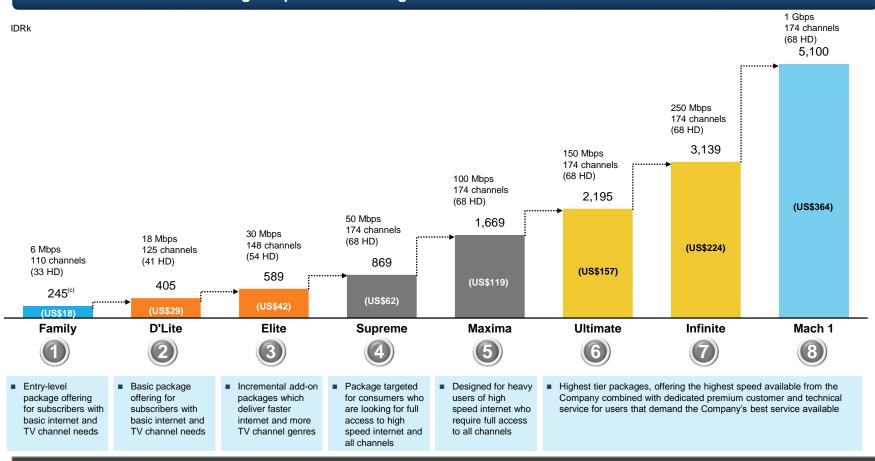
c) Limited exceptions for certain last mile owned by property developers





Compelling product offerings with superior service quality (cont'd)





Profitability margins are similar across all packages from entry-level to most premium tier package

Note: As of May 2018

- a) All price is including CPE rental, excluding 10% VAT and add-on channels. Total Link Net channel offering are 196 channels including 22 add-on channels (21 SD, 1 HD)
- b) Wireless Docsis 3.0 Modem (previously Docsis 2.0) and HD STB for FAMILY and D'LITE & Wireless Docsis 3.0 Wi-fi Modem and X1 4K STB (previously X1 HD STB) for ELITE. Prices for all packages include First Media X

c) USD/IDR exchange rate of 14,000





Strong operating and financial track record

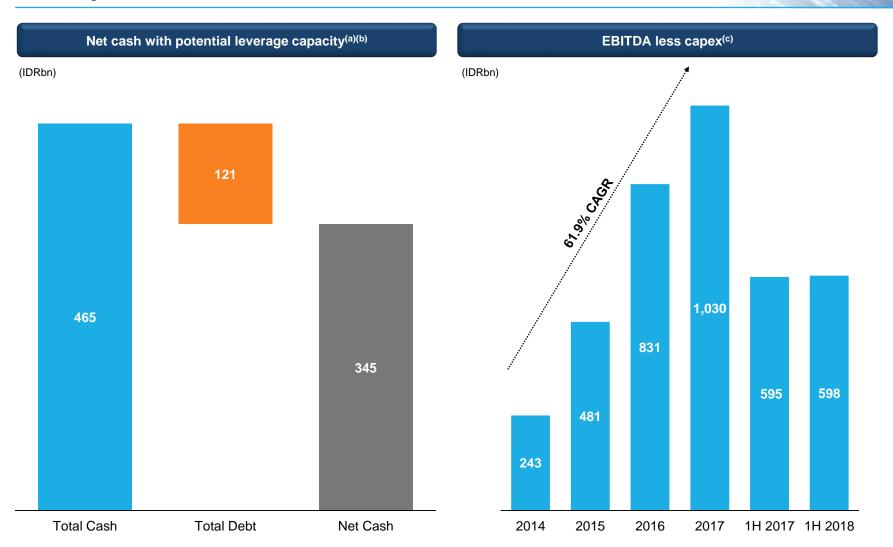
Decreasing expense as % of revenues as business expands leading to industry leading margins





6

Strong balance sheet and significant cash flow generation capabilities



a) Net cash is defined as total debt (current portion of long-term debt and finance lease payables plus non current portion of finance lease payables) less cash and cash equivalents

b) Total cash and debt as of 30 June 2018

c) EBITDA less cash capital expenditures (comprising purchases of property, plant and equipment for installation and purchase of intangible assets plus IDR140bn representing the one-time amount spent on acquisition of B2JS subsea cables in 2015) does not take into account the Company's mandatory debt service requirements or other non-discretionary expenditures and should not be relied on as a measure of the Company's residual cash flow available for discretionary expenditures. EBITDA less cash capital expenditure is a non-GAAP financial measure of the Company's liquidity, excludes components that are significant in understanding and assessing the Company's cash flows and should not be considered as an alternative to liquidity measures derived in accordance with IFAS. The Company's cash from operating activities was IDR1,182.6bn, IDR1,181.7bn, IDR1,560.7bn, IDR1,560.7bn, IDR1,547.2bn for 2014, 2015, 2016 and 2017. The Company's cash used in investing activities was IDR1,039.7bn, IDR1,127.6bn, IDR744.6bn, IDR970.6bn for 2014, 2015, 2016 and 2017. Other companies may calculate this non-GAAP measure differently which limits its usefulness as a comparative measure





Experienced management team with a strong track record



Marlo Budiman, Chief Executive Officer

- More than 15 years experience in senior executive roles across various industries including telecommunications and consulting.
- Has had multiple leadership roles and has excelled in growing revenue, cost management, debt restructuring and corporate strategy.
- Holds degrees in finance and real estate from Ohio State University.



Yopie Widjaja, Chief Financial Officer

- Over 15 years of accounting / finance experience through various leadership roles in telecom and media companies, including PT Mora Telematika Indonesia, PT SMART Telcom, and PT Sampoerna Telekomunikasi Indonesia
- Holds a Bachelor degree in Economics



Sutrisno Budidharma, Sales Director

- Over 27 years of extensive experience in leading product sales teams in banking and branch management in the banking sector
- Previously Business Development and Direct Sales Director in Link Net



Santi, Acting Chief Marketing Officer

- 13 years experience in marketing and customer relationship management
- Currently covers marketing strategic planning for acquisitions, customers portfolio management, and marketing communications



Edward Sanusi, Chief Operation Officer

- Over 21 years of experience in managing technology related business models for software development, ISP, Cable TV, social media, and system integration
- Previously Director / CEO in PT Plexis Erakarsa Pirantiniaga (PlasMedia)



Agung Wiguna, Enterprise Sales Director

- Over 17 years experience in senior leadership positions across telecom, media, and consulting companies, including PT Solusi Tunas Pratama Tbk
- Holds a Masters of Management in Finance and a Bachelor degree in Civil Engineering



Desmond Poon, Chief Technology Officer & Product Director

- Over 22 years of experience in technology, media and networks
- Prior to joining Link Net, he was the VP/Head, Home Solutions & Architecture (SHINE) in StarHub Ltd. Singapore



Agus Setiono, New Roll Out Director

- Seasoned leader in operations, marketing in major foreign bank with more than 28 years of experience in technology, media and networks
- Prior to joining Link Net, he was the VP of Card Marketing in Citibank Indonesia



Ferliana Suminto, Corporate Resource Director

- Seasoned leader with more than 23 years of experience in finance, business development, information and communication technology, including an exposure in UPH, and PT. Matahari Putra Prima
- Prior to joining Link Net, she was the Chief Financial Officer in PT. Indonesia Media Televisi

Complementary skills and expertise with strong domestic and international track record







Four strategic growth pillars









Focus

Maintain expansion momentum through strategic roll-out

Maximize capital utilization through intensifications

Cementing position as a leading HSBB provider of choice

Continued expansion of enterprise business

Description

- Extend strategic partnerships & extensions
- Continue to "Fill in the gaps" in existing cities
- Explore, utilize and test new technologies
- Boost penetration rates and increase returns via remarketing initiatives & compelling bundles
- Upsell with value added services
- Continuously enhance overall product & network service quality
- Innovative product offerings
- Standardized service packages to cater to SMEs
- Experiment different product offerings, technologies and services for large Enterprises
- Further develop internal resource competencies





Maintain expansion momentum through strategic roll-out

Management seeks to maintain the expansion momentum to achieve 2.8m homes passed by 2021

A

Existing cities

Potential

- 2.07m homes passed
- Further upside in addressable households with economic growth

Commentary

- Focus on premium locations and selected households
- Leverage strong execution track record and technical know-how



New cities

 Java intercity fiber backbone acquisition provided instant access to ~43 new cities^(a)

- Selective expansion into key metropolitan cities in Java Island
- Employ robust and stringent ROIC analysis in evaluation



Strategic partnership with reputable real estate developers





Sinarmas Land

ModernLand



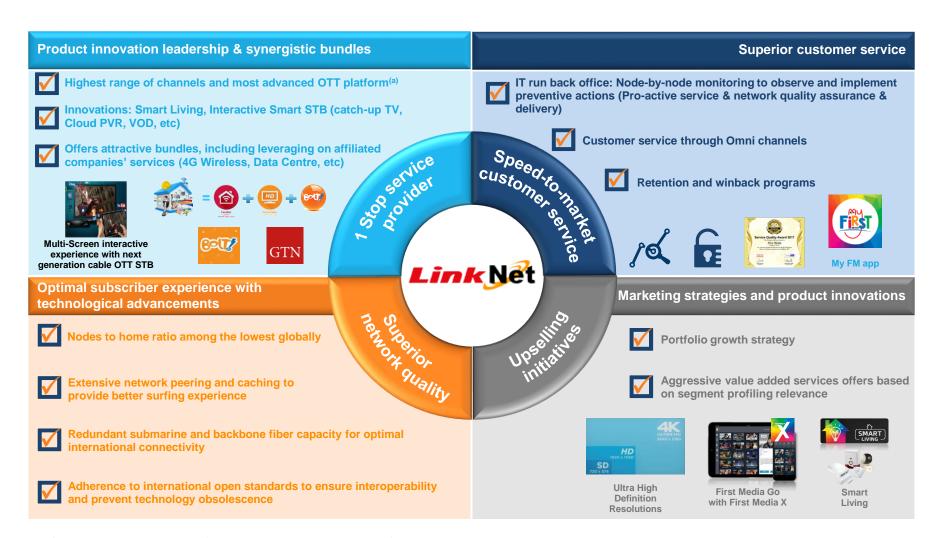




- Reduction in upfront capex
- Provides stronger initial HSBB take-up
- Revenue sharing with real estate developers



Cementing position as a leading HSBB provider of choice



Note: HSBB refer to high-speed broadband (broadband connections of 4 Mbps or faster)

a) Source: 2017 Media Partners Asia



Continued expansion of enterprise business

Strategic roadmap for enterprise business



Complementary bandwidth utilization from residential broadband



Increasing customer stickiness, especially for SMEs with end-to-end solutions



Dedicated internal resource allocation to focus solely on marketing to enterprise customers

Recent initiatives



More competitive product offerings

- Standardized service packages
- End to end solution via bundled offering
- Value added services and managed services



Continued service expansions and improvements

- Pre-wiring of office buildings
- Standardized and automation of work orders to increase efficiency and reduce delivery lead time

Selected enterprise clients

Ritz Carlton Allianz BCA IDX(a) Grab Garena

Kompas Gramedia NSIAPay CIMB Niaga

JIS(b) WPP(c) Lippo

Orion Cyber Internet DBS JW Marriott

Sales capability and internal process improvement

- Dedicated sales team
- Automation of network monitoring and trouble ticketing system

a) Indonesia Stock Exchange

b) Jakarta International School

c) PT Wira Pariwara Pamungkas (Group M Indonesia)







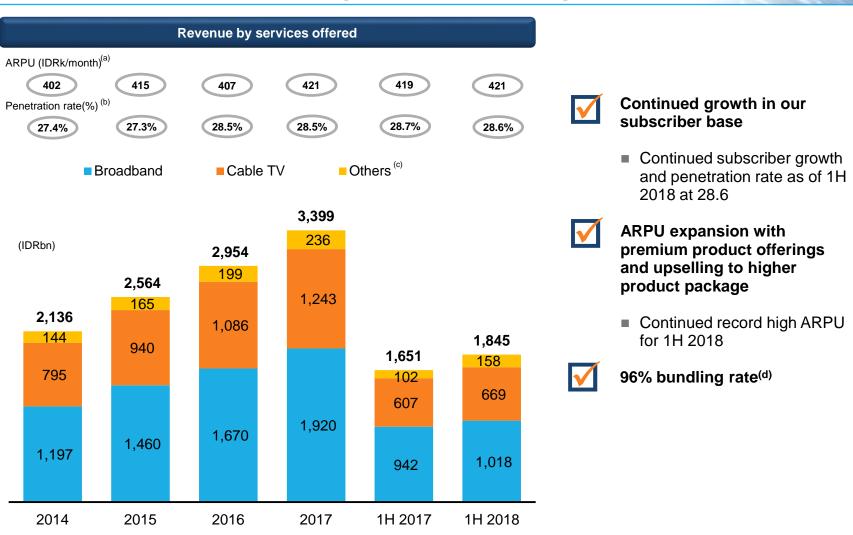
Our key drivers



- a) Broadband penetration based on broadband subscribers divided by homes passed
- b) ARPU is calculated by dividing revenue generated during a period by the number of total RGUs at the end of such period, then dividing the quotient by the number of months in such period
- c) EBITDA is a non-GAAP financial measure of the Company's performance and should not be considered as an alternative to performance measures derived in accordance with IFAS. Other companies may calculate this non-GAAP measure differently which limits its usefulness as a comparative measure. EBITDA margin is defined as EBITDA divided by revenue



Continued robust revenue growth across segments



a) ARPU is calculated by dividing revenue generated during a period by the number of total RGUs at the end of such period, then dividing the quotient by the number of months in such period

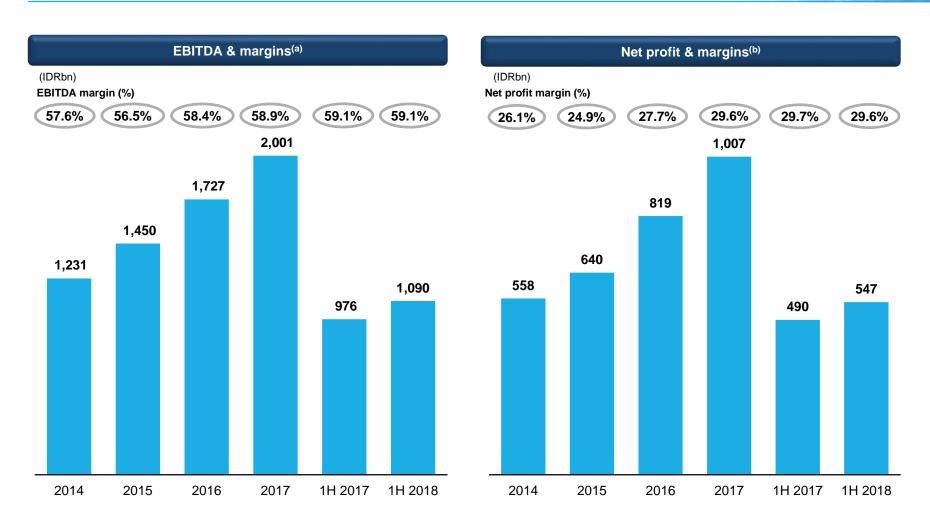
b) Penetration rate calculated as number of broadband RGUs divided by homes passed

c) Others include advertising sales, fees related to payment gateway providers, fees on late payments, installation charges in connection with new service setup, and sales of customer premises equipment

d) As at 30 June 2018



Operational efficiencies continue to drive profitability growth



a) EBITDA is a non-GAAP financial measure of the Company's performance and should not be considered as an alternative to performance measures derived in accordance with IFAS. EBITDA margin is defined as EBITDA divided by revenue

b) Net profit margin is defined as net income / total revenue







Accolades received



Contact Center Service Exellence Award 2018

Excellent (First Rank)
For ISP & PayTV Category

From Service Excellence Magazine and Carre-CCSL



Indonesia WOW Brand 2018

Silver Champion, Pay TV Category

From Markplus Inc